

Synthesis of thiophene and Their Pharmacological Activity

Doltade Sonal N.^{*1}, Dr. Malpani Suraj¹, Siral Vaishnavi¹, Khandekar Jnardan¹, Bhakare Mahesh¹, Kolekar Mahesh¹,

Address: Department Of Pharmaceutical Chemistry Shivlingeshwar College Of Pharmacy, Almala, Tq-Ausa, Dist, Latur-413520, Maharastra (MH) India

ate of Subm	ission ??	20-03-2025
ate of Subm	18810n: 2	20-03-202

Date of Acceptance: 30-03-2025

ABSTRACT

Thiophene is a five-membered heterocyclic compound, has garnered significant attention in pharmaceutical research due to its diverse pharmacological activities . This review focuses on the effective thiophene synthesis techniques, such as Fishwicksynthesis, Gewald synthesis, and the microwave-assisted Paal-Knorr reaction. Strong biological actions, including antibacterial, antiinflammatory, anticancer, and effects on the central nervous system (CNS), are exhibited by the produced thiophene derivatives. Particularly, thiophene-based substances have demonstrated promise in the treatment of anxiety, depression, sedative-hypnotics, and psychoses.

Keywords:-: Thiophene, synthesis, pharmacological activities, antimicrobial, anti-inflammatory, anticancer, CNS effects

I. INTRODUCTION:-

Thiophene, which has the formula C4H4S, is a heterocyclic molecule having a planar fivemembered ring. These are frequently utilized as building blocks in a variety of medications and agrochemicals. It is a white liquid that smells like benzene. It is similar to benzene in the majority of its reactions. In 1882, Viktor Meyer identified thiophene as a contaminant in benzene. Despite this, most people believe it smells like benzene. [1]One sulfur heteroatom makes up the fivemembered ring of the favored heterocycle thiophene. Essential heterocyclic compounds, thiophene and its derivatives exhibit a wide range of characteristics and uses. Thiophene derivatives are used as corrosion inhibitors in material science and industrial chemistry.^[2]

Thiophene and its derivatives exhibit various pharmacological activities:

1.Cancer

Cancer is a leading cause of death and its rate has been increasing^[3]·Heterocyclic compounds, including thiophene derivatives, indole, and thiazolone, have attracted considerable attention due to their antitumor activities

1. Antitumor: Thiophene derivatives (e.g., thiophene-2-carboxylic acid) against cancer cells .

2. Central Nervous System (CNS)

- 1. Antipsychotic: Thiophene derivatives (e.g., olanzapine) for schizophrenia.
- 2. .Antidepressant:Thiophene-based compounds (e.g., duloxetine) for depression.
- 3. Anxiolytic: Thiophene derivatives (e.g., tiapride) for anxiety.
- 4. Sedative-hypnotic: Thiophene-based compounds (e.g., thiopental) for sedation.

3. Infectious Diseases

- Antibacterial: Thiophene derivatives (e.g., cefotiam) against bacteria.^[4-5]
- 2. Antiviral: Thiophene-based compounds (e.g., thiophene-2-carboxylic acid) against viruses.
- 3. Antifungal: Thiophene derivatives (e.g., thiophanate-methyl) against fungi.

4. Pain and Inflammation

- 1. Analgesic: Thiophene derivatives (e.g., thiophenol) for pain relief.
- 2. Anti-inflammatory: Thiophene-based compounds (e.g., tiaprofenic acid) for inflammation ^[6]

5. Cardiovascular System

- 1. Antiarrhythmic: Thiophene derivatives (e.g., thiopental) for arrhythmias.
- 2. Vasodilator: Thiophene-based compounds (e.g., thiophene-2-carboxylic acid) for blood pressure.

6. Other Activities

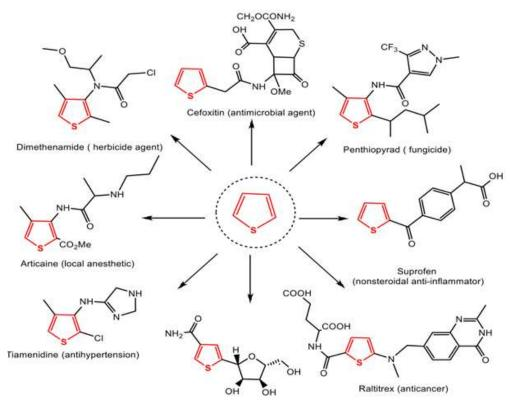
1. Thiophene and its derivatives are well known for their anti-inflammatory properties, but they also have unintended side effects. We were able to control the activation of this



International Journal of Pharmaceutical Research and Applications Volume 10, Issue 2 Mar – Apr 2025, pp: 871-875 www.ijprajournal.com ISSN: 2456-4494

biologically active molecule by substituting it to the subpc structure. Thiophene-based compounds modulate immune responses.

- 3. They are anti-diabetic: Thiophene derivatives (such as thiophene-2-carboxylic acid) treat diabetes.
- 2. They are antioxidants: They scavenge free radicals.
- 4. They are immunomodulatory.



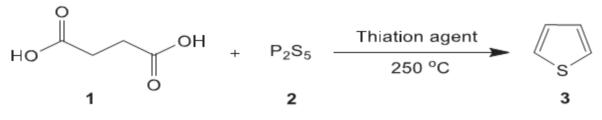
Thiophenfurin(antitumor)

Scheme 1: Structures of important thiophene

SYNTHETIC METHODS FOR THE FORMATION OF THIOPHENE 1. Paal–Knorr synthesis

The reaction of dicarbonyl compounds with phosphorus pentasulphide (P2S5) was considered as a principal route to synthesize thiophenes.[38] Succinic acid could be reacted with P2S5 in presence of thiation agents such as Lawesson's reagentor 1,1,1,3,3,3hexamethyldisilathiane ((Me3Si)2S)[8]

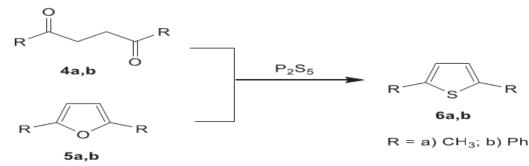
to give thiophene (3) (Scheme 2)



Scheme 2. Synthesis of 3-methylthiophene (3)



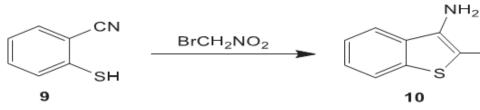
Reactions utilizing the diketones (i.e., thiophenes, 2,5-hexanedione (4a) and/or 1,2dibenzoylethane (4b)) give higher yield of corresponding 2,5-thiophene (6a, b) than the reactions of 2,5-dimethyl furan (5a) and/or 2,5diphenyl furan (5b) with P2S5 under the Paal– Knorr thiophene synthesis conditions (Scheme 3)^[9]



Scheme 3. Synthesis of 2,5-disubstituted thiophene (6a, b).

2. FISHWICK SYNTHESIS

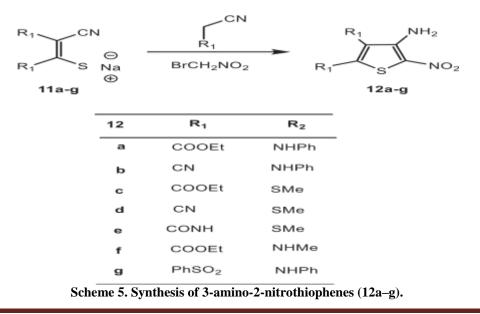
Fishwick et al. described the preparation of 3-amino-2-nitrobenzo[b]thiophene (10) starting from 2-sulfanyl benzonitrile (9) and



Scheme 4. Synthesis of 3-amino-2-nitrobenzo[b]thiophene (10)

Synthesis of some 3-amino-2nitrothiophenes (12a–g) started from the sodium salt of disubstituted 3-sulfanyl-2-propenenitriles (11a–g) and BNM, was also reported in yields ranging from 30 to 70% (Scheme 5)^[11]

 NO_2

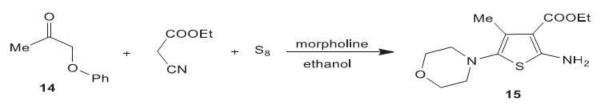


bromonitromethane (BNM) as depicted by Scheme $4^{[10]}$



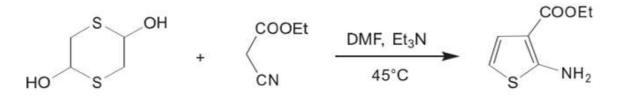
3.GEWALD SYNTHESIS

The introduction of 5-aryloxy alternative into 2-amino-3-ethyl acetate thiophene ring leads to the discovery of an unexpected transformation. The reaction of phenoxyacetone (15) with ECA and sulfur in the presence of morpholine, results not in the 5-phenoxythiophene but in 5morpholinothiophene (16) in 21% yield as shown as by Scheme6^[12]



Scheme 6. Synthesis of 5-morpholinothiophene (15).

The corresponding 2-amino thiophene-3carboxylic acid ethyl ester (14a) has been prepared by another modified Gewald reaction through the base-catalyzed reaction with 2,5-dihydroxy-1,4-dithiane (17) and ECA (Scheme 7).^[13,14,15]



Scheme 7. Synthesis of 2-aminothiophene-3-ethyl acetate (14a).

II. CONCLUSION

Thiophenes are important due to their many applications in pharmacology, industry, material science, and other fields. The thiophene ring was synthesized from non-heterocyclic substrates using two different chemical pathways. Sulfur is added to the entire carbon skeleton using the first technique, which uses substituted openchain precursors. The first method involves using substituted open-chain precursors to add sulfur to the whole carbon skeleton. The best option for producing the thiophene nucleus and its derivative is Gewald's synthetic technique.

REFERENCE

- [1]. Patel, G. A. Mehta Synthesis, properties and biological activity of thiophene: A review ; Der Pharma Chemica; 2010; 2(1); 215.
- [2]. Joule JA . Five-membered ring systems: thiophenes and selenium/tellurium analogs and benzo analogs. In: Gribble GW, Joule JA (eds) Progress in heterocyclic chemistry. Elsevier, 2020, 177–222

- [3]. Mishra R, Sharma PK A review on synthesis and medicinal importance of thiophene. Int J Eng Al Sci 2015, 1:46–59
- [4]. Nasr T, Bondock S, Eid S Design, synthesis, antimicrobial evaluation, and studies of some new thiophene, pyrazole, and pyridone derivatives bearing sulfsoxazole moiety. Eur J Med Chem 2014, 84:491–504
- [5]. Kleemann A, Engel J, Kutscher , Pharmaceutical sub-stances, Synthesis, Patents, Applications, Thieme 2001; 4, 20-38
- [6]. Pillai AD, Rathod PD et al. Tetra substituted thiophenes as antiinfammatory agents: exploitation of analogue-based drug design. Bioorg Med Chem 2005,13:6685–6692
- [7]. Fahimeh Abedinifar ,Babazadeh Rezaeil et al. Recent strategies in the synthesis of thiophene derivatives: 2020,1-28
- [8]. Freeman F, Lee M. Y. et al. 1-Thia-Cope Rearrangements during the Thionation of 2-Endo-3-endo-



Bis(Aroyl)Bicyclo[2.2.1]Hept-5-Enes. J. Org. Chem. 1994, 59, 3695–3698.

- [9]. Campaigne, E, Foye W. O. The Synthesis of 2, 5-Diarylthiophenes. J. Org. Chem. 1952, 17, 1405–1412.
- [10]. Fishwick, B. R, Rowles, D. K: Bromonitromethane—A Versatile Electrophile. J. Chem. Soc. Perk. T. 1986, 1, 1171–1179
- [11]. Pinto I. L, Jarvest R. 1 : The Synthesis of 5-Alkoxy and 5-Amino Substituted Thiophenes. Tetrahedron Lett. 2000, 41, 1597–1600
- [12]. Rashmi, P, Nargund, L. V. et al. Thienopyrimidines as Novel Inhibitors of Mycobacterium Tuberculosis: Synthesis And In-Vitro Studies. Arch. Pharm. 2011, 344, 459–465
- [13]. Dong Y, Navarathne D Bolduc A: A N-Boc-substituted Bi- and Terthiophenes: Fluorescent Precursors for Functional Materials. J. Org. Chem. 2012, 77, 5429– 5433.
- [14]. Hallas G, Towns A : Dyes Derived from Aminothiophenes. Part 4: Synthesis of Some Nitro-Substituted Thiophene-Based Azo Disperse Dyes. Dyes Pigm. 1997, 33, 319–336.